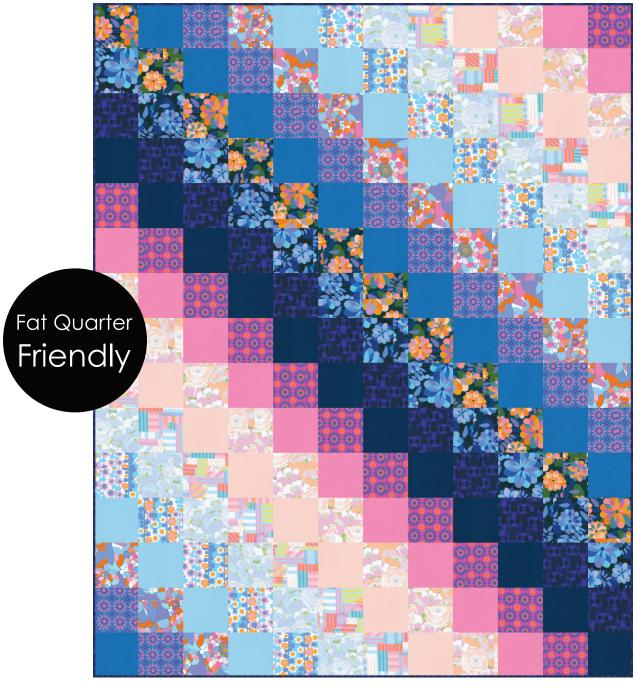
FADING FAT QUARTERS

Designed by Elise Lea for RK www.robertkaufman.com

Featuring Wishwell Florista



Finished quilt measures: 54" x 67-1/2"

Difficulty Rating: Beginner



Fabric and Supplies Needed


Fabric amounts based on yardage that is 42" wide.

Color	Fabric	Name/\$KU	Yardage	Color	Fabric	Name/SKU	Yardage
		FQ-1945-12 FLORISTA	One Fat Quarter Bundle		В	K001-1845 HARBOR	1/4 yard or One Fat Quarter
Note: The following prints will not be used in the final quilt:					С	K001-454 PRUSSIAN	1/4 yard or One Fat Quarter
	٧	VELD-21516-301 AZALEA			D	K001-847 SPA BLUE	1/4 yard or One Fat Quarter
	V	VELD-21512-286 WILD			E	K001-861 BALLET SLIPPER	1/4 yard or One Fat Quarter
Plus additional yardage of:							
	A	K001-1062 CANDY PINK	1/4 yard or One Fat Quarter		Binding*	WELD-21516-82 BLUE JAY *Also included in the Fat Quarter Bundle	1/2 yard
Copyright 2022, Robert Kaufman For individual use only - Not for resale				You will also need: 3-1/2 yards for backing			

Notes Before You Begin

- Read through all of the instructions before beginning.
- All of the seam allowances are 1/4" unless otherwise noted.
- Press seam allowances open unless otherwise noted.
- Width of fabric (WOF) is equal to at least 42" wide.
- Right sides together has been abbreviated to RST.
- Remember to measure twice and cut once!

Cutting Instructions



From each fat quarter, cut:

three 5" x WOF strips, then subcut: twelve 5" squares

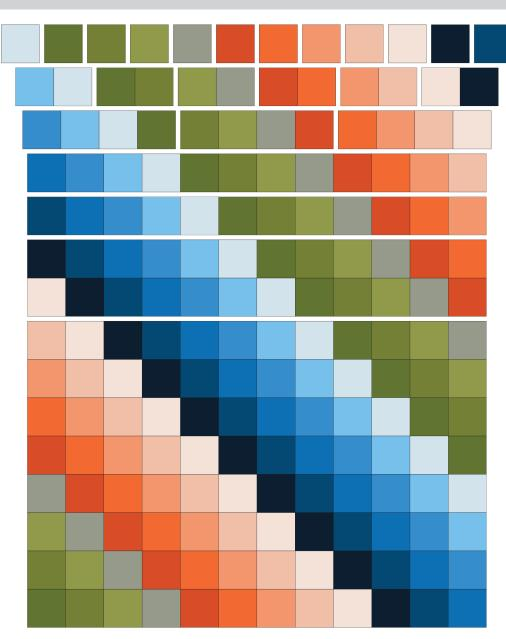
From each 1/4 yard of fabric, cut:

one 5" x WOF strip, then subcut: twelve 5" squares

From the Binding Fabric, cut:

seven 2-1/2" x WOF strips

Assemble the Quilt



Step 1: Arrange the units into fifteen rows of twelve squares. Note the fabric placement and block orientation in the Quilt Assembly Diagram.

Step 2: Sew the blocks together to form rows. Press the rows to the left in the odd numbered rows and to the right in the even numbered rows.

Step 3: Sew the rows together to form the quilt center. Press the row seams open.

Your quilt top is complete! Baste, quilt, bind and enjoy!

This pattern may be used for personal purposes only and may not be reproduced in any form without the express permission from Robert Kaufman Fabrics. This pattern is not for resale. All patterns, unless otherwise attributed, are © Robert Kaufman Co., Inc. 2005-2022. All rights reserved.